
We Are Called


Finish writing the descriptions of the Sacraments of Initiation. Then draw a line from the picture to the Sacrament that it represents. Color the pictures.



We receive new life in ____.



The Holy Spirit gives us more strength in _____.



We receive the Body and Blood of Jesus in the _____.

ACTIVITY MASTER

We Are Welcomed

You will be making a flip-up book about Zacchaeus and Jesus. Read the words on the page. In the space next to the words, draw a picture for that part of the story. Then cut out the booklet by cutting along the dotted lines. Fold the paper in half along the heavy line. Retell the story by uncovering the picture and reading.

Zacchaeus clímbed a tree to see Jesus passing by.



Jesus looked up and told Zacchaeus he wanted to eat at his house.




Zacchaeus promísed to help the people he had cheated.



We Reflect


Here are three bookmarks that will remind you about the Great Commandment to love God. Decorate them, and cut them out. Use them in books where you will see them often.





We Are Sorry

Here are some figures of people from the Scripture story. Color the figures, and then cut them out. On another sheet of paper, draw Simon's house. Use the figures to retell the Scripture story to someone who has not heard it.





We Are Forgiven

Here are the parts of a communal Reconciliation celebration. Cut them out and put them in order from beginning to end. Glue them in order on another sheet of paper. Then decorate the paper.

г		٦	r
1	We pray an opening prayer.	 	We hear a homily.
~{L		_	⊀L
г		7	r
 	We say or do our penance.	l I	We receive a penance.
&L		7	⊀L
г		٦	r
 	We receive absolution.	 	We hear a Scripture reading.
~{L		_	⊀L
г		٦	r
 	We examine our conscience.	 	We confess our sins.
L		1	~L1

Our Sunday Visitor Curriculum Division



We Go Forth

Peace poles have been set up in many places throughout the world. A peace pole is a wooden pole with four sides. Each side has the prayer "May peace prevail on Earth" written on it in several languages. Peace poles are put where many people will see them. They remind us to work for peace every day. Here is a peace pole for you to make. Decorate it, and then cut it out. Fold it on the dotted lines. Tape or glue the flap to join the ends. Put the pole where you will see it often. It will remind you to thank God for the gift of peace in Reconciliation.

(salaam)	امران Sad	vrede	peace	
damai	béke	(aman)	paix	
++ (heiwa)		pace	frid	
EIPHVH (iríni)) বৈ ব ব ব ব ব ব ব ব ব ব ব ব ব ব ব ব ব ব	friede	(pyeong-	

Our Sunday Visitor Curriculum Division